



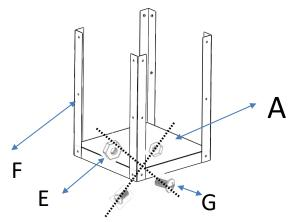


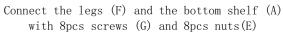
## MANUAL



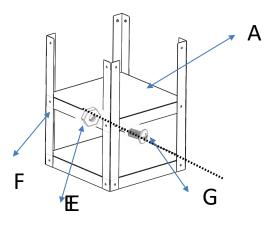
Part	Quantity	Description	Photo	Part	Quantity	Description	Photo
A	2	Bottom and middle shelf		В	1	fire bowl	
C	1	base		D	1	grill ring	
E	24	nut		F	4	Legs	
G	24	Screw					

## Step 1





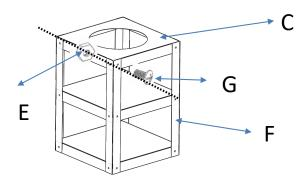
Step 2

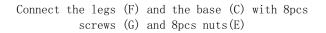


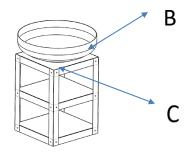
Connect the legs (F) and the milddle shelf (A) with 8pcs screws (G) and 8pcs nuts(E)



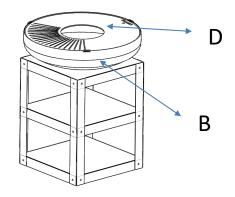
Step 3







Put the fire bowl (B) on the base (C)



Put the grill ring (D) on the fire bowl(B). Now it is finished ,you can enjoy it .