

GRILL FOR BÅKKA

TURRET



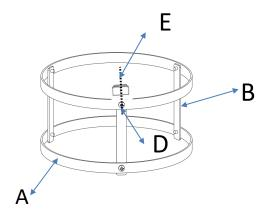
MANUAL

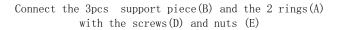


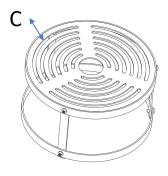
Part	Quantity	Description	Photo
A	2	ring	
С	1	grill	
Е	6	Nut	

Part	Quantity	Description	Photo
В	3	Support piece	0
D	6	screw	

Stap 1 Stap 2







Put the grill $\operatorname{rack}(C)$ on the whole support . Now it is completed